

International Journal of Business, Economics and Management Perspectives Uluslararası İşletme, Ekonomi ve Yönetim Perspektifleri Dergisi ISSN: 2458-8997 E-ISSN: 2458-8997 Yıl *Year*: 6 Cilt *Volume*: 5 Sayı *Issue*: 2 Aralık *December* 2021

DETERMINANTS OF HEALTH EXPENDITURES IN THE WORLD: A PANEL DATA ANALYSIS

Seyhan ÇİL KOÇYİĞİT

Prof. Dr. Ankara Hacı Bayram Veli Üniversitesi İİBF Sağlık Yönetimi Bölümü, Öğretim Üyesi E-posta: seyhan.cil@hbv.edu.tr ORCID: 0000-0003-1012-3605

İlknur ARSLAN ÇİLHOROZ

Doktora Öğrencisi, Ankara Hacı Bayram Veli Üniversitesi Lisansüstü Eğitim Enstitüsü Sağlık Kurumları Yönetimi Bölümü

E-posta: ilknur.arslan@hbv.edu.tr ORCID: 0000-0003-4030-0158

Makale geliş tarihi: 12.10.2021 Makale kabul tarihi: 15.12.2021 iThenticate benzerlik oranı: % 17

Kaynak gösterimi (APA 6):

Çil Koçyiğit, S., & Arslan Çilhoroz, İ. (2021). Determinants of Health Expenditures In The World: A Panel Data Analysis. *International Journal of Business, Economics and Management Perspectives (IJBEMP)*, 5(2), 772-784.

DETERMINANTS OF HEALTH EXPENDITURES IN THE WORLD: A PANEL DATA ANALYSIS

ABSTRACT

Health expenditure is the main indicators used by policy makers in the macro and micro environment. This study, it is aimed to reveal the determinants of health expenditures of all countries in the world. No sample selection was made within the scope of the study. The data of all the countries of the world were tried to be accessed. Data collection was carried out with the World Bank database. 2010-2016 panel data of 163 countries were used The obtained data were subjected to Least Squares (OLS) regression analysis, which is a multivariate analysis type. EViews pro19 and SPSS programs were used for analysis. According to the results of these studies health expenditures increase as income, population age over 65, unemployment rate, and urbanization rate increase. It was observed that inflation did not have a statistically notable effect on health expenditures. Developing policies to change the lifestyles of individuals in terms of preventing unemployment in countries, proportional distribution of health services to urban and rural populations and reducing chronic diseases is of great importance in terms of improving health outcomes.

Keywords: Health Expenditure; Unemployment, GDP; Inflation; Elderly Population

JEL Classification Codes: I15, H30, E62

DÜNYADA SAĞLIK HARCAMALARININ BELİRLEYİCİLERİ: PANEL VERİYE DAYALI BİR ANALİZ

ÖZ

Sağlık harcamaları, makro ve mikro ortamda politika yapıcılar tarafından kullanılan temel göstergelerdir. Bu çalışmanın amacı dünyadaki tüm ülkelerin sağlık harcamalarının belirleyicilerini ortaya koymaktır. Araştırma kapsamında örneklem seçimi yapılmamıştır. Tüm dünya ülkelerinin verilerine ulaşılmaya çalışılmıştır. Veri toplama, Dünya Bankası veri tabanı ile gerçekleştirilmiştir. 163 ülkenin 2010-2016 panel verileri kullanılmıştır. Çalışmada elde edilen veriler, çok değişkenli bir analiz türü olan En Küçük Kareler (OLS) regresyon analizine tabi tutulmuştur. Analiz için EViews pro19 ve SPSS programları kullanılmıştır. Gelir, 65 yaş üzeri nüfus oranı, işsizlik oranı kentleşme arttıkça sağlık harcamaları da artış göstermektedir. Enflasyonun sağlık harcamaları üzerinde istatistiksel olarak anlamlı bir etkisinin olmadığı görülmüştür. Sağlık politikası yapıcıların ülkelerindeki işsizliğin önüne geçmesi, kent ve kırsal nüfusta sağlık hizmetlerinin orantılı dağıtılması ve kronik hastalıkların azaltılması yönünde kişilerin yaşam tarzlarını değiştirmeye yönelik politikalar sağlık sonuçlarının iyileştirilmesi açısından büyük önem arz etmektedir

Anahtar Kelimeler: Sağlık Harcamaları, GSYİH, Enflasyon, İşsizlik, Bağımlı Nüfus, Kentsel Nüfus

JEL Sınıflandırma Kodları: I15, H30, E62

1. INTRODUCTION

Although the health systems of countries differ, it is seen that the expenditures for health tend to increase. When the historical change in health expenditures is examined, it has increased from 3% of the share in GDP in 1948 to 7.9% in 1997 (Self and Grabowski, 2003) and 10% in 2017 (WHO, 2019). Health expenditure is increasing faster than GDP in many countries (Rana, 2020). After the economic crisis in 2009, the World Health Organization (WHO) carried out various studies in order to keep the investments made in health and health expenditures under control (Mihalyi, 2012).).

One of the most important reasons for the increase in health expenditures in the national health insurance program is the use of services. Many studies prove that a free healthcare service increases the use of services and consequently increases health expenditure (Taubman et al., 2014; Finkelstein et al., 2012; Wherry and Miller, 2016). In studies by Kleiman (1974) and Newhouse (1977), it has been revealed that income is defined as the most main factor explaining dissimilar between countries in terms of the level and growth of health expenditures. Apart from income, he has been involved in other studies in the literature that address variables that increase health expenditure. The aging of the population is shown as the main factor among the reasons for the difference in health expenditures between countries (Culyer, 1988, Leu, 1986). Although the relationship between the aging of the population and health expenditures has been discussed in many different areas, a common idea has still not been reached. (Meijer et al., 2013; Payne et al, 2007).

Moreover, the number of surgical procedures and specific medical stuff. (Baker and Wheeler, 1998; Weil, 1995); research and development expenditures specific to healthcare services (Okunade and Murthy, 2002); infant deaths and life expectancy at birth (Kiross et al. 2020, Dregen and Reimers, 2005); and the development of technology (Newhouse, 1992 Jones, 2004; García and Manrique, 2012) were involved in studies as determinants of health expenditures. Apart from these, urbanization can be considered as a determinant of access to modern and high-budget health services (Blomqvist, 1997) other health centers and Hospitals providing quality health services are found in the cities. As a result, people can use more health services if they live in cities (Zhou and Tian, 2011).

Most of the studies on the subject have focused on OECD countries and have examined their health expenditure from an economic perspective. Few studies have provided a global perspective using a vast country case (Baltagi and Moscone 2010; Hartwig 2008; Rana, 2020). In this study, differently, all countries in the world were examined and the determinants of health expenditures were emphasized. In this sense, the aim of this study was to reveal the determinants of health expenditures in all the countries.

2. LITERATURE REVIEW

When the literature on health expenditures was examined, a search was made in the Web of Science database as of February 21, 2021 with the keywords "health expenditure" and "health spending" and it was seen that there were "984" studies.

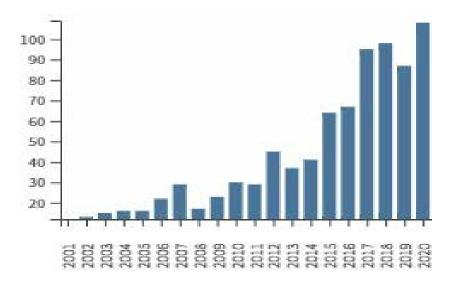


Figure 1 Distribution of Publications by Years

Figure 1 shows the increased rates of the publications over the years. Accordingly, it has become a popular subject by showing an increasing trend especially after 2015. Among these studies, with the most cited study "1010", Xu et al. (2003) examined household catastrophic health expenditures with multiple analysis methods. Catastrophic health expenditure is the financial contribution of a household to the health system that exceeds 40% of the remaining income after their livelihood needs are met. As a result of the study, the disastrous spending rates were found to be the highest in transition and some Latin American countries in countries. Health insurance, low payment capacity and availability of healthcare services that require payment are three important factors that create catastrophic expenditures. They also found that people, especially those living in poor households, can avoid catastrophic health expenditures by providing greater financial risk protection and minimizing a health system's dependence on out-of-pocket payments.

Another study with the most citations was made by Hall and Jones (2007). In the results of study, It reveals that health expenditure is a superior commodity whose income elasticity is well above one. The marginal benefit of consumption is the result of the increase and enrichment of people's consumption habits over time. It paves the way for the growth in health expenditures in order to extend the life expectancy of people or to make them better quality.

In the study conducted by Hitiris and Posnett (1992), they revealed that income elasticity and GDP are factors affecting health expenditures.

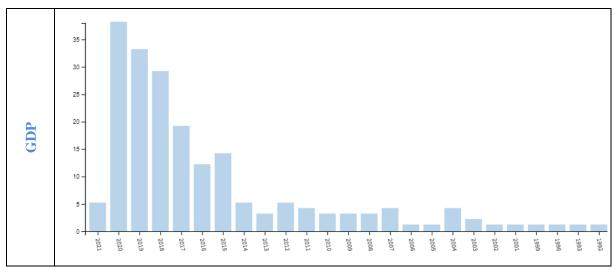
Gerdtham and Jönsson (2000) found that the use of primary health care services reduces health expenditures and physicians' pricing method affects health expenditures. In addition, they stated that the payment method made per service causes higher expenses than the payment method made per person.

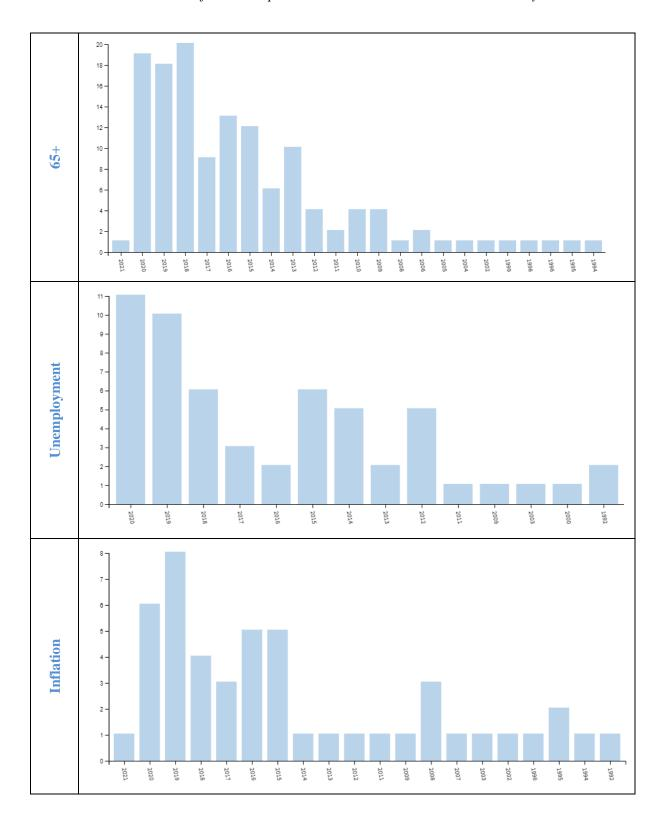


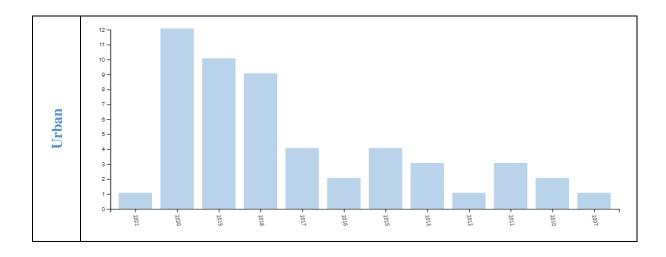
Figure 2 Journals with the Most Publications

"Health Affairs" is the journal that has the most publications on health expenditures. This comes from the Lancet, Value in Health, International Journal for Equity in Health and Plos One.

When studies based on factors affecting health expenditures are examined, there are income, inflation, dependent population and unemployment. Study countries examining these factors are included in Figure 2.







Studies on income began to be published in 1992, studies on the population aged 65 and over in 1994, studies on unemployment in 1992, studies on inflation in 1992, and studies on urbanization in 2007.

In addition, the most studies on income, Unemployment and Urbanization were carried out in 2020, on Inflation in 2019, and on 65+ in 2018.

3. METHOD

In this part of the research, the aim of the research, the universe and its sampling, data collection method, research variables, and data analysis will be discussed.

3.1. Aim of the Study

This study aimed to reveal the determinants of health expenditures of all countries.

3.2. The Population and Sample of the Study

Study data was collected through OECD and World Bank databases.

3.3. Study Variables

Within the scope of this research, the GDP, unemployment rate, urban population, population over 65 as the independent variables, and deaths due to health expenditure as the dependent variable were determined. Data cover the years 2010-2016. The reason for this is that complete and regular data are available between these years in terms of study variables. Also, logarithmic transformation was applied to the variables. In this way, the normality of the variables is guaranteed (Moody, 2009: 13). Annotated information about the study variables is presented in Table

Table 1. Explanations on Variables

Variables	Description
Independent variables	
LogGDP	Gross domestic product per capita (\$)
Logurban	Population living in urban area (%)
Loginflation	Annual inflation based on consumer prices (%)
Logunemployment	Unemployed rate in total workforce (%)
Log65+	Proportion of the population over 65 (%)
Depented Variables	
Logexpenditure	Total health expenditure per capita (\$)

2.4. Data Analysis

In the study, it was tried to reach the aims of the study by using panel ordinary least squares regression (OLS) reach to achieve the aims of the study. SPSS 22 and Eviews Pro19 statistic programs were used for analyzing.

4. FINDINGS

In this section, descriptive statistics, correlation coefficients, and OLS regression analysis results related to the variables used in the study will be given.

Table 2. Descriptive Statistics for Variables (N = 163 * 7 = 1141)

	Logexp.	Loginflation	LogGDP	Log65+	Logunemp.	Logurban
Mean	6.323147	0.998976	9.225259	1.817268	1.754743	3.934833
Standard deviation	1.356034	1.203130	1.189914	0.743341	0.864289	0.490634

In Table 2, the mean (Mean) and standard deviation (SS) values of the variables are given. Accordingly, the average health expenditures was found to be $6.32 (\pm 1.35)$.

Table 3. Descriptive Statistics for Variables (N = 163 * 7 = 1141)

Variables	Loginflation	LogGDP	Log65+	Logunemp,	Logurban
Loginflation	1,00				
LogGDP	-0,38	1,00			
Log65+	-0,34	0,60	1,00		
Logunemp.	-0,07	0,22	0,38	1,00	
Logurban	- 0,27	0,75	0,45	0,29	1,00

When Table 3 is examined, the highest correlation coefficient was 0.75. In this case, it was observed that no situation would cause multiple connection problems between the variables.

Table 4. OLS Regression Analysis

Variables	Std. Beta Coef.	t	P	VIF	F	p	Adj. R ²	Durbin- Watson
Loginflation	0.001473	-0,12	0,905	2,32	1607.10	0,000	0,880	2.02
LogGDP	0.833240	42,12	0,000	2,11				
Log65+	0.379426	15,43	0,000	1,79	1687,18	0,000	0,880	2,03
Logurban	0.170111	5,75	0,000	1,07				
Logunemp.	0.100144	3,98	0,000	1,10				

In Table 4, the results of the OLS regression analysis revealing the status of the variables affecting health expenditures are given. Accordingly, the regression model established was found to be statistically significant (F=1687.18; p<0.05).

The model made a statistically significant contribution to the population, the population rate over 65 years, the urban population rate, and the unemployment rate (p <0.05). In other words, as income, population rate over 65, urbanization and unemployment increase, health expenditures also increase. Also, it was observed that inflation important effect on health expenditures (p>0.05).

It was demonstrated by the VIF statistics, which there was no multicollinearity problem between the variables and by the Durbin-Watson statistics, in which there was no autocorrelation

problem. Scores for both statistics ranged within normal ranges (Durbin-Watson: 1.50-2.50; VIF: 1.00-10.00). In this direction, the fixed effect model has been used.

5. DISCUSSION AND CONCLUSION

This study aimed to reveal the determinants of health expenditures of all countries. According to the results of these studies health expenditures increase as income, population age over 65, unemployment rate, and urbanization increase. It was observed that inflation did not have a statistically important impact on health expenditures. When the literature is examined, it is seen that there are studies alike to the results of this research. Information on these studies is presented below.

In the studies carried out by Hitiris and Posnett (1992); Erdil and Yetkiner (2009); Gerdtham and Löthgren (2000); Gerdtham and Löthgren (2002); Di Matteo (2005); Mehrara et al. (2012); Murthy and Okunade (2009); Acemoğlu et al. (2013); Pakdaman et al. (2019); Samadi and Rad (2013); Furuoka et al (2011); Lai (2018); Rahman (2008), it was found as the most important determinant of income health expenditure. So health expenditure is lower in low-income countries than in high-income countries. In a study by Gerdtham (1998), it was revealed that the use of preventive healthcare services reduced health expenditures. Moscone Tosetti (2010) found that Since healthcare is a necessity, demand elasticity is almost absent.

In a study by Blazquez-Fernández et al. (2017) they concluded that there was a significant relationship between unemployment and health expenditures supporting this study. As unemployment increased, health expenditure also increased. In the studies carried out by Sposato and Saposnik (2012); Yetim et al. (2020) no significant difference was found between health expenditures and unemployment.

It is a fact that People living in urban areas have higher access and usage rates to health services than those living in rural areas. This reveals that health spending is higher in urban areas. In the studies by Samadi and Rad (2013); Leu, and Schaub (1985); Gbesemete and Gerdtham (1992); Jiménez-Rubio (2011) It has been observed that there was a positive relationship between urbanization and health expenditures. In a study by Gerdtham and Jönsson (1991), they concluded that this relationship was negative.

Chronic diseases increase with aging. This causes an increase in health expenditures. It has been revealed that there is a positive relationship between increases in health expenditures in high- and middle-income countries where aging is rapidly increasing (Samadi and Rad, 2013). Besides, in a study by Noy (2011); Pascual-Saez et al. (2017) found a significant relationship between aging and health expenditure. Hakkinen et al. (2008) found that the total expenditures of the elderly on health and care increase with age. It has been observed that there is a positive relationship between age and health expenditures for psychiatric service and health center patients. They also stated that health expenditures could result from changes in long-term care and the tendency to switch to medical technology, rather than just gender and age (Hakkinen ve diğerleri, 2008).

Dhoro et al. (2016) Orphan et al. (2020) revealed a negative relationship between inflation and health expenditures. Apart from that, Boachie et al. (2014); Taskaya and Demirkiran (2016) Nyamwange (2012); They could not find a significant relationship between health expenditures and inflation. This supports the findings of this study.

Health expenditure is the main indicators used by policy makers in the macro and micro environment. In many countries, health expenditures are increasing more than income.

Policies to change people's lifestyles are of great importance in terms of improving health outcomes to prevent unemployment in the country of health policymakers, distributing health services proportionally in urban and rural populations, and to reduce chronic diseases.

As this study has reflected the indicators of 163 countries, the results and scope are considered to be generalizable and can help policymakers make long-term decisions with this study. It is believed that studies on cost-effectiveness analysis are needed to manage increasing health expenditures.

This study, which provides various contributions to the literature, has some limitations. First, the results obtained here are evaluated according to the independent and dependent variables discussed in this study. It may be possible to achieve other results with other variables. This study was carried out

based on data from 2010-2016. Taking these limitations into account in new studies may increase the scope of the studies and the generalizability of the results.

REFERENCES

- Acemoglu, D.- Finkelstein, A. Notowidigdo, M. J. (2013), "Income and Health Spending: Evidence from Oil Price Shocks", Review of Economics and Statistics, 95 (4), 1079-1095.
- Baker, L. C. Wheeler, S. K. (1998), "Managed Care and Technology Diffusion: The Case of MRI: Could Managed Care Inhibit the Spreado of Beneficial Technologies? One Case Study—Magnetic Resonance Imaging—Provides Some Answers", Health Affairs, 17 (5), 195-207.
- Baltagi, B. H. Moscone, F. (2010), "Health Care Expenditure and Income in the OECD Reconsidered: Evidence from Panel Data", Economic Modelling, 27 (4), 804-811.
- Blazquez-Fernández, C.- Cantarero-Prieto, D. Pascual-Saez, M. (2017), "Health Expenditure and Socio-Economic Determinants of Life Expectancy in the OECD Asia/Pacific Area Countries", Applied Economics Letters, 24 (3), 167-169.
- Blomqvist, Å. G. Carter, R. A. (1997), "Is Health Care Really a Luxury?", Journal of Health Economics, 16 (2), 207-229.
- Boachie, M. K.- Mensah, I. O.- Sobiesuo, P.- Immurana, M.- Iddrisu, A. A. Kyei-Brobbey, I. (2014), "Determinants of Public Health Expenditure in Ghana: A Cointegration Analysis", J Behav Econ Finance Entrep Account Transp, 2 (2), 35-40.
- Culyer, A.J. (1988). *Health Care Expenditures in Canada: Myth and Reality, Past and Future* (No. 82). Canadian Tax Foundation.
- De Meijer, C. Wouterse, B. Polder, J. Koopmanschap, M. (2013), "The Effect of Population Aging on Health Expenditure Growth: A Critical Review", European Journal of Ageing, 10 (4), 353-361.
- Dhoro, N. L.- Chidoko, C.- Sakuhuni, R.C. Gwaindepi, C. (2011), "Economic Determinants of Public Health Care Expenditure in Zimbabwe", International Journal of Economic Research, 2 (6), 13-25.
- Di Matteo, L. (2003), "The Income Elasticity of Health Care Spending", the European Journal of Health Economics, 4 (1), 20-29.
- Di Matteo, L. (2005), "The Macro Determinants of Health Expenditure in the United States and Canada: Assessing the Impact of Income, Age Distribution and Time", Health Policy, 71 (1), 23-42.
- Dreger, C. Reimers, H. E. (2005), *Health Care Expenditures in OECD Countries: A Panel Unit Root and Cointegration Analysis*. Available At SSRN 651985.
- Erdil, E.- Yetkiner, I. H. (2009), "The Granger-Causality Between Health Care Expenditure and Output: A Panel Data Approach", Applied Economics, 41 (4), 511-518.
- Finkelstein, A. -Taubman, S.- Wright, B.- Bernstein, M.- Gruber, J.- Newhouse, J. P. ... Oregon Health Study Group. (2012), "The Oregon Health Insurance Experiment: Evidence from the First Year", the Quarterly Journal of Economics", *127*(3), 1057-1106.
- Furuoka, F.- Lim, B. F. Y.- Kok, E.- Hoque, M. Z. Munir, Q. (2011), "What are the Determinants of Health Care Expenditure?", Empirical Results from Asian Countries. Sunway Academic Journal, 8, 12-25.
- García Perea, P. Manrique Simón, M. I. (2012), Estrategias de Reforma de Los Sistemas Sanitarios in la UEM, Boletín Económico/Banco de España, Noviembre 2012, 67-80.
- Gbesemete, K.P. Gerdtham, U. G. (1992), "Determinants of Health Care Expenditure in Africa: A Cross-Sectional Study", World Development, 20 (2), 303-308.

- Gerdtham, U. G. Jönsson, B. (1991), "Conversion Factor Instability in International Comparisons of Health Care Expenditure", Journal of Health Economics, 10 (2), 227-234.
- Gerdtham, U. G. Jönsson, B. (2000), "International Comparisons of Health Expenditure: Theory, Data and Econometric Analysis", in Handbook of Health Economics (1), 11-53, Elsevier.
- Gerdtham, U. G. Löthgren, M. (2000), "On Stationarity and Cointegration of International Health Expenditure and GDP", Journal of Health Economics, 19 (4), 461-475.
- Gerdtham, U. G. Löthgren, M. (2002), "New Panel Results on Cointegration of International Health Expenditure and GDP", Applied Economics, 34 (13), 1679-1686.
- Gerdtham, U. G.- Jönsson, B.- Macfarlan, M.-Oxley, H. (1998), *The Determinants of Health Expenditure in the OECD Countries: A Pooled Data Analysis*, in Health, The Medical Profession, and Regulation (Pp. 113-134). Springer, Boston, MA.
- Hakkinen, U.- Martikainen, P.- Noro, A.- Nihtila, E. Peltola, M. (2008), "Aging, Health Expenditure, Proximity To Death, and Income In Finland", Health Econ. Pol'y L., 3, 165.
- Hall, R. E. Jones, C. I. (2007), "The Value of Life and the Rise in Health Spending", The Quarterly Journal of Economics, 122 (1), 39-72.
- Hartwig, J. (2008), "What Drives Health Care Expenditure?—Baumol's Model of 'Unbalanced Growth'revisited", Journal of Health Economics, 27 (3), 603-623.
- Hitiris, T. Posnett, J. (1992), "The Determinants and Effects of Health Expenditure in Developed Countries", Journal of Health Economics, 11 (2), 173-181.
- Jiménez-Rubio, D. (2011), "The Impact of Fiscal Decentralization on Infant Mortality Rates: Evidence from OECD Countries", Social Science Medicine, 73 (9), 1401-1407.
- Jones, C. I. (2004), Why Have Health Expenditure As a Share of GDP Risen So Much? UC. Berkeley Working Papers.
- Kiross, G. T.- Chojenta, C.- Barker, D. Loxton, D. (2020), "The Effects of Health Expenditure on Infant Mortality in Sub-Saharan Africa: Evidence from Panel Data Analysis", Health Economics Review, 10 (1), 1-9.
- Kleiman, E. (1974), The Determinants of National Outlay on Health, in *the Economics of Health and Medical Care* (Pp. 66-88). Palgrave Macmillan, London.
- Lai, G. (2018), "An Initial Investigation and Analysis of Healthcare Expenditures in Hong Kong", International Journal of Healthcare Management, 11 (4), 363-370.
- Leu, R. E. Schaub, T. (1985), "More on the Impact of Smoking on Medical Care Expenditures, Social Science Medicine, 21 (7), 825-827.
- Mehrara, M.- Fazaeli, A. A.- Fazaeli, A. A. Fazaeli, A. R. (2012), "The Relationship Between Health Expenditures and Economic Growth in Middle East North Africa (MENA) Countries", International Journal of Business Management and Economic Research, 3 (1), 425-428.
- Moscone, F. Tosetti, E. (2010), "Health Expenditure and Income in the United States", Health Economics, 19 (12), 1385-1403.
- Murthy, V. N. Okunade, A. A. (2009), "The Core Determinants of Health Expenditure in the African Context: Some Econometric Evidence For Policy", Health Policy, 91 (1), 57-62.
- Newhouse, J.P. (1977), "Medical-Care Expenditure: A Cross-National Survey", The Journal of Human Resources, 12 (1), 115-125.
- Newhouse, J.P. (1992), "Medical Care Costs: How Much Welfare Loss?", Journal of Economic Perspectives, 6 (3), 3-21.

- Noy, S. (2011), New Contexts, Different Patterns? A Comparative Analysis of Social Spending and Government Health Expenditure in Latin America and the OECD, International Journal of Comparative Sociology, 52 (3), 215-244.
- Nyamwange, M. (2012), Economic Growth and Public Healthcare Expenditure in Kenya (1982-2012).
- Okunade, A. A. Murthy, V. N. (2002), "Technology As A 'Major Driver' of Health Care Costs: A Cointegration Analysis of the Newhouse Conjecture", *Journal of Health Economics*, 21 (1), 147-159.
- Pakdaman, M.- Geravandi, S., Askari, R.- Askarishahi, M. Afzali, H. R. (2019), The Effect of Macroeconomic Indicators on Health-Care Expenditure in Iran, Journal of Education and Health Promotion, 8.
- Pascual-Saez, M.- Cantarero-Prieto, D. Castañeda, D. (2017), Public Health Expenditure, GDP and the Elderly Population: A Comparative Study, International Journal of Social Economics.
- Payne, G. Laporte, A. Deber, R. Coyte, P. C. (2007), "Counting Backward to Health Care's Future: Using Time-to-Death Modeling to Identify Changes in End-of-Life Morbidity and the Impact of Aging on Health Care Expenditures", the Milbank Quarterly, 85 (2), 213-257.
- Rahman, T. (2008), "Determinants of Public Health Expenditure: Some Evidence from Indian States", Applied Economics Letters, 15 (11), 853-857.
- Rana, R. H.- Alam, K., Gow, J. (2020), "Health Expenditure and Gross Domestic Product: Causality Analysis by Income Level", International Journal of Health Economics and Management, 20 (1), 55-77.
- Samadi, A. Rad, E. H. (2013), "Determinants of Healthcare Expenditure in Economic Cooperation Organization (ECO) Countries: Evidence from Panel Cointegration Tests", International Journal of Health Policy and Management, 1 (1), 63.
- Self, S. Grabowski, R. (2003), "How Effective is Public Health Expenditure in Improving Overall Health?", A Cross–Country Analysis. Applied Economics, 35 (7), 835-845.
- Sposato, L.A. Saposnik, G. (2012), "Gross Domestic Product and Health Expenditure Associated with Incidence, 30-Day Fatality, and Age At Stroke Onset: A Systematic Review", Stroke, 43 (1), 170-177.
- Taşkaya, S. Demirkıran, M. (2016), "The Causality Relationship Between Inflation, Income and Health Expenditure", TAF Preventive Medicine Bulletin, *15* (2), 127-131.
- Taubman, S.L., Allen, H. L., Wright, B. J., Baicker, K., Finkelstein, A. N. (2014), "Medicaid Increases Emergency-Department Use: Evidence from Oregon's Health Insurance Experiment", Science, *343* (6168), 263-268.
- Weil, T.P. (1995), "Comparisons of Medical Technology in Canadian, German, and us Hospitals", Journal of Healthcare Management, 40 (4), 524.
- Wherry, L. R. Miller, S. (2016), "Early Coverage, Access, Utilization, and Health Effects Associated with the Affordable Care Act Medicaid Expansions: A Quasi-Experimental Study", Annals of Internal Medicine, *164* (12), 795-803.
- World Health Organization. (2019), Global Spending on Health: A World in Transition, WHO Publication, Switzerland.
- Xu, K., Evans, D. B.- Kawabata, K.- Zeramdini, R.- Klavus, J. Murray, C. J. (2003), "Household Catastrophic Health Expenditure: A Multicountry Analysis", the Lancet, 362 (9378), 111-117.
- Yetim, B.- İlgün, G.,-Çilhoroz, Y.- Demirci, Ş. Konca, M. (2020), "The Socioeconomic Determinants of Health Expenditure in OECD: An Examination on Panel Data", International Journal of Healthcare Management, 1-5.

Zhou, X. - Tian, F. (2011), "A Comparative Study on the Health Care and Medical Service Consumption of Urban and Rural Households in China", Journal of Economic Studies.